

Woodburning BBQ Pits and Smokers

Gas Fired and Electric Equipment Specifications

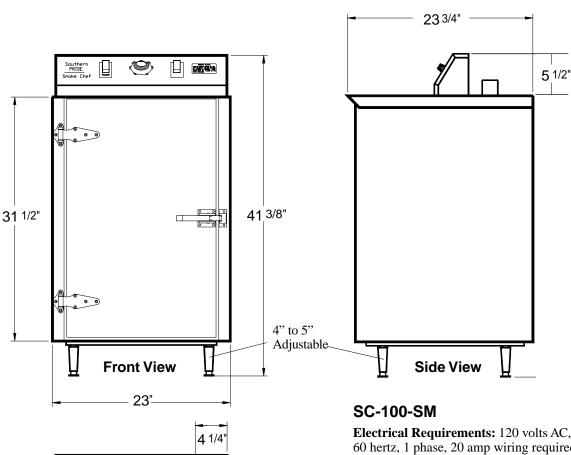
Electric Ovens	Pages 2 - 5
SPK Series Gas Rotisseries	. Pages 6 - 11
BBR Gas Smoke & Hold Ovens	Pages 12 - 15
BBR-700-FL Gas Rotisserie	. Pages 16 - 17
XLR Series Gas Rotisseries	. Pages 18 - 25

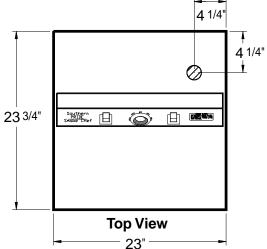
SPECIFICATIONS MODEL SC-100-SM

COOKING CAPACITIES FOR THE SC-100

Pork Butt (7 lb.) 84 lb. total 12 pieces St. Louis Ribs (2.75lb.) 12 pieces 33 lb. total w/Optional Rib Racks 32 pieces 88 lb total Chicken (3lb.) 32 pieces 96 lb. total Brisket (12 lb.) 8 pieces 96 lb. total Spare Ribs (3.5lb.) 8 pieces 28 lb. total







Electrical Requirements: 120 volts AC, 60 hertz, 1 phase, 20 amp wiring required. Construction: All 18 gauge Stainless Steel. Chipbox: Uses standard hardwood chips. **Dimensions:** 41 3/8" tall, 23" wide, 23 3/4" deep **Shell Dimensions:** 31 1/2" tall, 23" wide, 23 3/4"deep.

Food Racks: Four food racks 17"x 17 3/4"

8.38 Sq.Ft. of Cooking Surface. 5" Spacing between food racks.

Temperature Range: 100-325 degrees F.

Approvals: UL, ULC, NSF



Fax:





Venting: Must be installed under a vent hood. Contact local code officials and a commercial kitchen ventilation contractor before installation.



Southern Pride Distributing, L.L.C.

2102 East Main Street - Marion, Illinois 62959

Sales: 800-851-8180 Service: 800-437-2679

www.southern-pride.com sales@sopride.com service@sopride.com parts@sopride.com Service Fax: 618-993-0378

618-993-5960

Phone: 618-997-9348

Revised 9/15/04

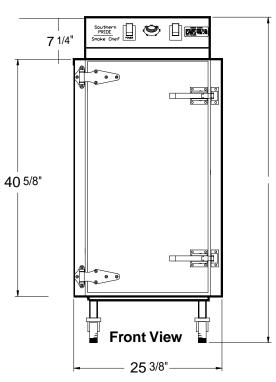


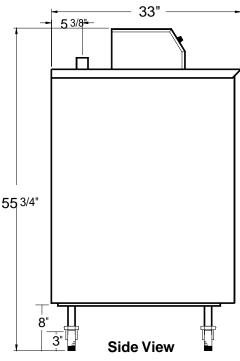
SPECIFICATIONS MODEL SC-200-SM

COOKING CAPACITIES FOR THE SC-100

Pork Butt (7 lb.)	30 pieces	210 lb. total
St. Louis Ribs (2.75lb.)	25 pieces	69 lb. total
w/Optional Rib Racks	65 pieces	179 lb total
Chicken (3lb.)	40 pieces	120 lb. total
Brisket (12 lb.)	15 pieces	180 lb. total
Spare Ribs (3.5lb.)	20 pieces	28 lb. total







4 1/4" 5 3/8" \bigcirc The states **Top View** 25 3/8"

SC-200-SM

Electrical Requirements: 208 or 240 volts AC, 60 hertz, 1 phase, 45 amp wiring required. Construction: All 18 gauge Stainless Steel.

Chipbox: Uses hardwood chips.

Dimensions: 55 3/4" tall, 25 3/8" wide, 33" deep Shell Dimensions: 40 5/8" tall, 25 3/8" wide, 33" deep

Food Racks: Five food racks 18"x 26" 16.25 Sq.Ft. of Cooking Surface. 5" Spacing between food racks.

Air Circulation: Low Velocity Convection Fan.

Temperature Range: 100-325 degrees F.

Approvals: UL, ULC, NSF (UL) C(UL) US LISTED (NSF)







Venting: Must be installed under a vent hood. Contact local code officials and a commercial kitchen ventilation contractor prior to installation.



Southern Pride Distributing, L.L.C. 2102 East Main Street - Marion, Illinois 62959

www.southern-pride.com sales@sopride.com Sales: 800-851-8180 Service: 800-437-2679

service@sopride.com Service Fax: 618-993-0378

Fax: 618-993-5960 parts@sopride.com

Phone: 618-997-9348

Revised 9/15/04

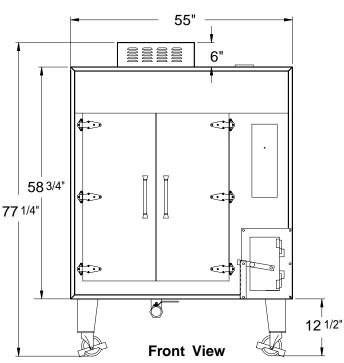


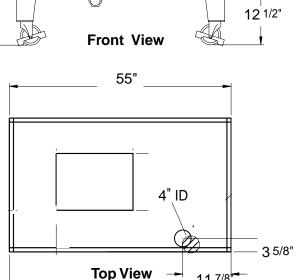
SPECIFICATIONS MODEL SC-600-SM

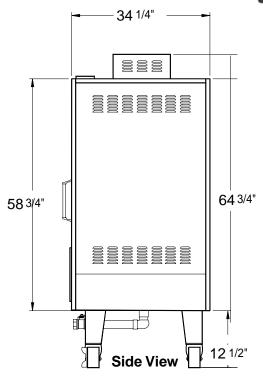
COOKING CAPACITIES FOR THE SC-600

Pork Butt (7 lb.) 96 pieces 672 lb. total St. Louis Ribs (2.75lb.) 112 pieces 308 lb. total w/Optional Rib Racks 240 pieces 660 lb total Chicken (3lb.) 200 pieces 600 lb. total Brisket (12 lb.) 48 pieces 576 lb. total 48 pieces Spare Ribs (3.5lb.) 168 lb. total









SC-600-SM

Electrical Requirements: 208 or 240 volts AC, 60 hertz, 1 phase, 45 amp wiring required.

Construction: All 18 gauge Stainless Steel.

Chipbox: Uses small logs, chunks or chips.

Dimensions: 72 1/4" tall, 55" wide, 34 1/4" deep **Shell Dimensions:** 58 3/4" tall, 55" wide, 34 1/4" deep.

Food Racks: Eight food racks 33 1/2"x 31"

57.7 Sq.Ft. of Cooking Surface. "Spacing between food racks.

Air Circulation: Low Velocity Convection Fan.

Figure 100-325 degrees F.





Venting: Must be installed under a vent hood. Contact local code officials and a commercial kitchen ventilation contractor prior to installation.



Southern Pride Distributing, L.L.C. 2102 East Main Street - Marion, Illinois 62959

11 7/8

www.southern-pride.com sales@sopride.com Sales: 800-851-8180 Service: 800-437-2679

service@sopride.com Service Fax: 618-993-0378

Phone: 618-997-9348 Fax: 618-993-5960 parts@sopride.com

Revised 9/15/04

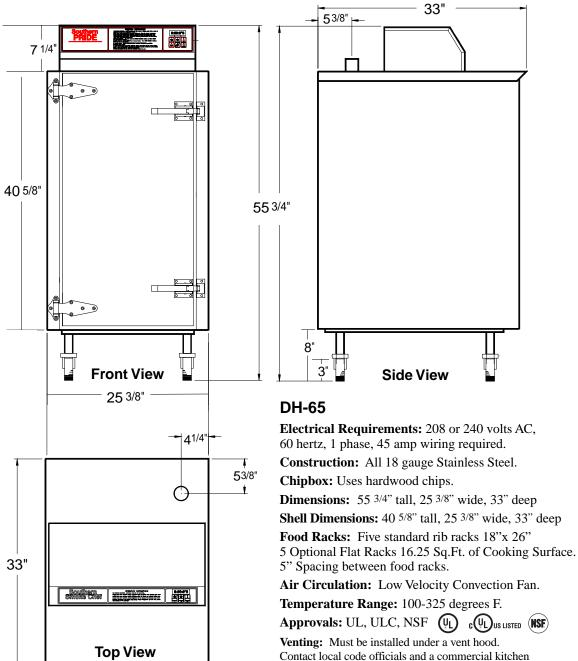


SPECIFICATIONS MODEL DH-65

COOKING CAPACITIES FOR THE DH-65

St. Louis Ribs (2.75lb.) 65 pieces 179 lb total Baby Back Ribs (1.75lbs) 65 pieces 114 lb total Following Capacities Possible with Optional Flat Racks Pork Butt (7 lb.) 30 pieces 210 lb. total Chicken (3lb.) 40 pieces 120 lb. total Brisket (12 lb.) 15 pieces 180 lb. total







Southern Pride Distributing, L.L.C. 2102 East Main Street - Marion, Illinois 62959

www.southern-pride.com sales@sopride.com service@sopride.com Sales: 800-851-8180 Service: 800-437-2679 Service

Fax: 618-993-5960 ide.com parts@sopride.com Service Fax: 618-993-0378

Phone: 618-997-9348

ventilation contractor prior to installation.

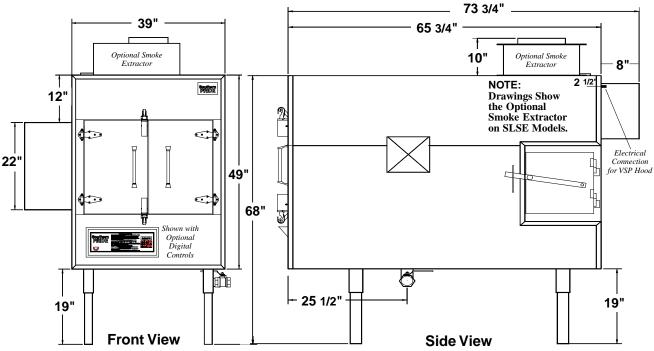


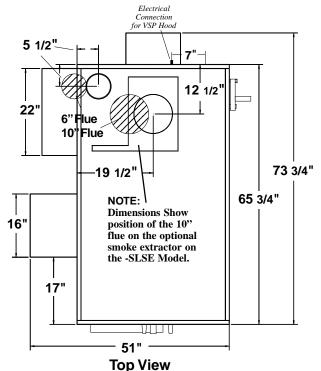
SPECIFICATIONS MODEL SPK-280-SL

COOKING CAPACITIES FOR THE SPK-280

Pork Butt (7 lb.)	48 pieces	336 lb. total
St. Louis Ribs (2.75lb.)	48 pieces	132 lb. total
w/Optional Rib Racks	80 pieces	220 lb total
Chicken (3lb.)	64 pieces	192 lb. total
Brisket (12 lb.)	24 pieces	288 lb. total
Spare Ribs (3.5lb.)	36 pieces	126 lb. total







SPK-280-SL

Electrical Requirements: 120 volts AC, 60 hertz,

1 phase, 15 amp wiring required.

Gas Requirements: 75,000 btu, 1/2 NPT

Construction: Inner Liner: 14 gauge H.R. Steel or 14 gauge Stainless Steel. Exterior: 22-gauge

Polished Stainless Steel

Firebox: 14" Diameter 1/4" thick H.R. pipe.

1/4" thick firebox door. Uses wood logs or charcoal.

Capacity: 2-3 logs 4-6" dia. 12-16" long.

Dimensions: 68" tall, 51" wide, 73 3/4" deep

(including covers) w/19" legs

Shell Dimensions: 49" tall, 39" wide, 65 3/4" long.

Food Racks: Rotisserie with four (4) hanger racks, each with three (3) 12"x 30" food racks (12 Total).

Sixty Three (30)Sq.Ft. of Cooking Surface.

3 1/2" Spacing between food racks.

Air Circulation: Low Velocity Convection Fan.

Temperature Range: 100-325 degrees F.

Burner: Electronic Pilot Gas Burner

(Specify Natural or L.P. gas.)

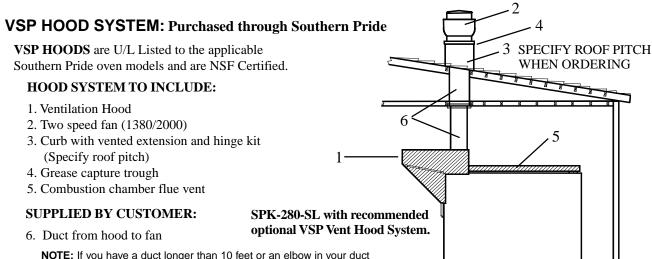
Approvals: UL, ULC, NSF



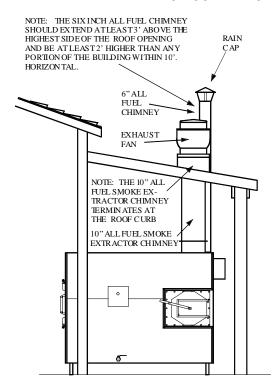




SPK-280-SL **VENTING INSTALLATION**



ALL MODELS MAY ALSO BE INSTALLED UNDER A CANOPY HOOD RATED FOR COMMERCIAL COOKING APPLIANCES.



your installation, it may require a larger capacity exhaust fan. Please specify your duct requirements when ordering the VSP Hood System.

THROUGHTHE WALL -DIRECT VENT INSTALLATION

NOTE 1. When installing an Oven through a wall constructed of combustible material, use the **Southern Pride Insulation Kit** between the oven and the wall.

2. The room that the face of the oven is installed into should have a balanced or positive air pressure. If the room has negative air pressure, smoke could escape into the room during operation.

SUPPLIED BY SOUTHERN PRIDE: (*)

Smoke Extractor Damper with 10" chimney adapter plate

SUPPLIED BY CUSTOMER:

6" All Fuel Chimney, 6" Rain Cap, and all accessories necessary for installation of the 6" chimney. 10" All Fuel Chimney, Exhaust Fan (NOTE: Fan must be listed for use as a commercial kitchen ventilator), fan curb, and all accessories necessary for installation of the smoke extractor system.

The oven's minimum clearances from combustible materials are 18" on left side, 24" on right, 18" on top, 48" from front, and 2" on back. Minimum clearances are 18" to chimney connector and to smoke extractor chimney connector. Floor may be constructed of a combustible material. (Note: minimum clearance dimensions are from the oven cabinet, not from component cover.) (If provision is made for access to service, minimum clearance can be reduced to 2" on left side.) May be installed through a combustible wall with zero clearance with BBR kit No. 2099.

ANY VENTILATION SYSTEM MUST BE INSTALLED IN ACCORDANCE WITH LOCAL CODES. CONSULT WITH LOCAL OFFICIALS AND A COMMERCIAL KITCHEN VENTILATION CONTRACTOR PRIOR TO INSTALLATION.



Southern Pride Distributing, L.L.C.

Sales: 800-851-8180

2102 East Main Street - Marion, Illinois 62959

www.southern-pride.com sales@sopride.com Service: 800-437-2679 Service Fax: 618-993-0378

Fax: 618-993-5960 service@sopride.com parts@sopride.com

Phone: 618-997-9348

9/1/04

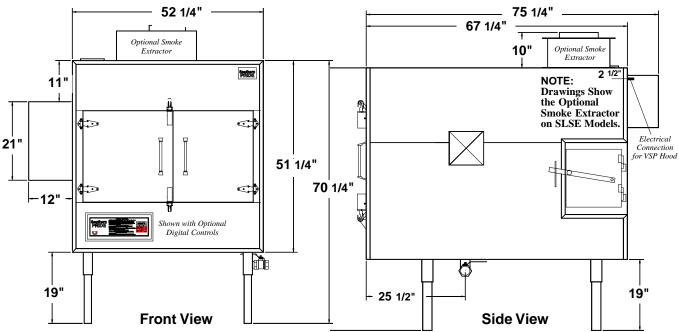


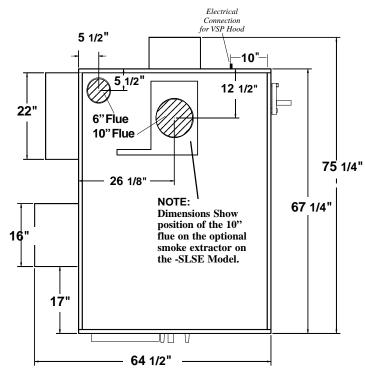
SPECIFICATIONS MODEL SPK-500-SL

COOKING CAPACITIES FOR THE SPK-500

Pork Butt (7 lb.) 80 pieces 560 lb. total St. Louis Ribs (2.75lb.) 75 pieces 206 lb. total w/Optional Rib Racks 160 pieces 440 lb total Chicken (3lb.) 120 pieces 360 lb. total Brisket (12 lb.) 40 pieces 480 lb. total Spare Ribs (3.5lb.) 60 pieces 210 lb. total







Top View

SPK-500-SL

Electrical Requirements: 120 volts AC, 60 hertz,

1 phase, 15 amp wiring required.

Gas Requirements: 75,000 btu, 1/2 NPT

Construction: Inner Liner: 14 gauge H.R. Steel or 14 gauge Stainless Steel. Exterior: 22-gauge

Polished Stainless Steel

Firebox: 14" Diameter 1/4" thick H.R. pipe.

1/4" thick firebox door. Uses wood logs or charcoal.

Capacity: 2-3 logs 4-6" dia. 12-16" long.

Dimensions: 70 1/4" tall, 64 1/4" wide, 75 1/4" deep

(including covers) w/19" legs

Shell Dimensions: 57 1/4" tall, 52 1/4" wide, 67 1/4" long.

Food Racks: Rotisserie with five (3) hanger racks, each with three (3) 12"x 42" food racks (15 Total).

52.5 Sq.Ft. of Cooking Surface. 3 1/2" Spacing between food racks.

Air Circulation: Low Velocity Convection Fan.

Temperature Range: 100-325 degrees F.

Burner: Electronic Pilot Gas Burner

(Specify Natural or L.P. gas.)

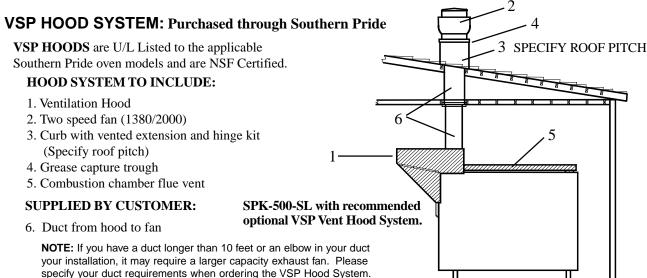
Approvals: UL, ULC, NSF

(UL) c(UL) US LISTED

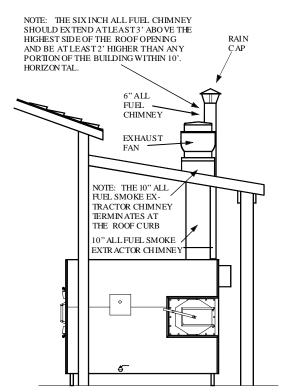




SPK-500-SL VENTING INSTALLATION



ALL MODELS MAY ALSO BE INSTALLED UNDER A CANOPY HOOD RATED FOR COMMERCIAL COOKING APPLIANCES.



THROUGH THE WALL -DIRECT VENT INSTALLATION

NOTE 1. When installing an Oven through a wall constructed of combustible material, use the **Southern Pride Insulation Kit** between the oven and the wall.

2. The room that the face of the oven is installed into should have a balanced or positive air pressure. If the room has negative air pressure, smoke could escape into the room during operation.

SUPPLIED BY SOUTHERN PRIDE: (*)

Smoke Extractor Damper with 10" chimney adapter plate

SUPPLIED BY CUSTOMER:

6" All Fuel Chimney, 6" Rain Cap, and all accessories necessary for installation of the 6" chimney. 10" All Fuel Chimney, Exhaust Fan (NOTE: Fan must be listed for use as a commercial kitchen ventilator), fan curb, and all accessories necessary for installation of the smoke extractor system.

The oven's minimum clearances from combustible materials are 18" on left side, 24" on right, 18" on top, 48" from front, and 2" on back. Minimum clearances are 18" to chimney connector and to smoke extractor chimney connector. Floor may be constructed of a combustible material. (Note: minimum clearance dimensions are from the oven cabinet, not from component cover.) (If provision is made for access to service, minimum clearance can be reduced to 2" on left side.) May be installed through a combustible wall with zero clearance with BBR kit No. 2099.

ANY VENTILATION SYSTEM MUST BE INSTALLED IN ACCORDANCE WITH LOCAL CODES. CONSULT WITH LOCAL OFFICIALS AND A COMMERCIAL KITCHEN VENTILATION CONTRACTOR PRIOR TO INSTALLATION.



Southern Pride Distributing, L.L.C. 2102 East Main Street - Marion, Illinois 62959

www.southern-pride.com sales@sopride.com Sales: 800-851-8180

Service: 800-437-2679

Fax: 618-993-5960 service@sopride.com parts@sopride.com

Phone: 618-997-9348

Service Fax: 618-993-0378 9/1/04

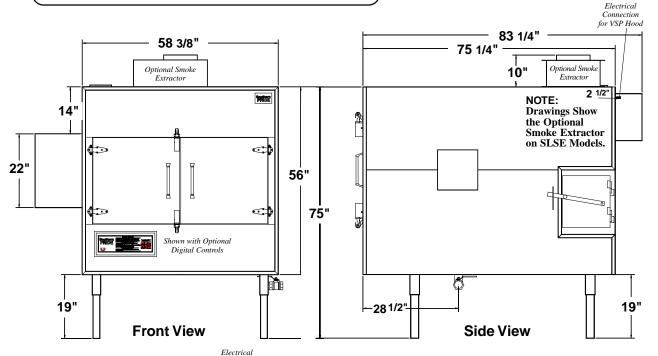
SPECIFICATIONS MODEL SPK-700-SL

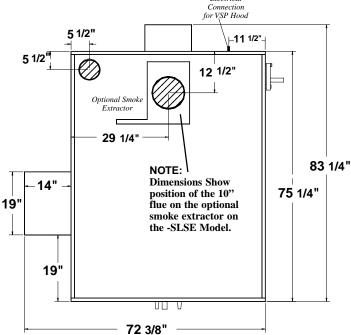
DISTRIBUTING, L.L.C.

COOKING CAPACITIES FOR THE SPK-700

Pork Butt (7 lb.)	96 pieces	672 lb. total
St. Louis Ribs (2.75lb.)	126 pieces	346 lb. total
w/Optional Rib Racks	270 pieces	742 lb total
Chicken (3lb.)	156 pieces	468 lb. total
Brisket (12 lb.)	48 pieces	576 lb. total
Spare Ribs (3.5lb.)	90 pieces	315 lb. total







Top View

SPK-700-SL

Electrical Requirements: 120 volts AC, 60 hertz,

1 phase, 15 amp wiring required.

Gas Requirements: 75,000 btu, 1/2 NPT

Construction: Inner Liner: 14 gauge H.R. Steel or 14 gauge Stainless Steel. Exterior: 22-gauge

Polished Stainless Steel

Firebox: 10 ga. H.R. steel with 10 ga. H.R. firebox

door. Uses wood logs or charcoal.

Capacity: 3-4 logs 4-6" dia. 12-16" long.

Dimensions: 75" tall, 72 3/8" wide, 83 1/4" deep

(including covers) w/19" legs

Shell Dimensions: 56" tall, 583/8" wide, 75 1/4" long.

Food Racks: Rotisserie with six (6) hanger racks, each with three (3) 12"x 48" food racks (18 Total).

72 Sq.Ft. of Cooking Surface. 3 1/2" Spacing between food racks.

Air Circulation: Low Velocity Convection Fan.

Temperature Range: 100-325 degrees F.

Burner: Electronic Pilot Gas Burner

(Specify Natural or L.P. gas.)

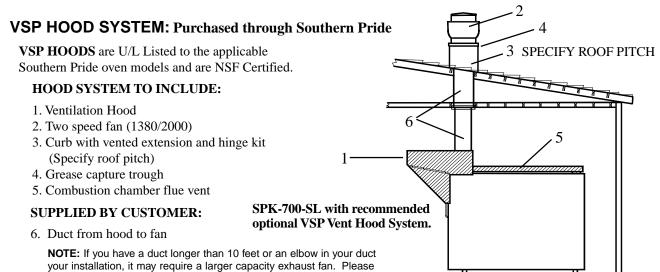
Approvals: UL, ULC, NSF





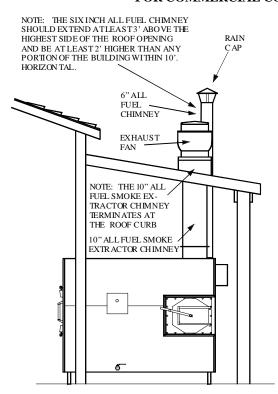


SPK-700-SL VENTING INSTALLATION



ALL MODELS MAY ALSO BE INSTALLED UNDER A CANOPY HOOD RATED FOR COMMERCIAL COOKING APPLIANCES.

specify your duct requirements when ordering the VSP Hood System.



THROUGHTHE WALL -DIRECT VENT INSTALLATION

NOTE 1. When installing an Oven through a wall constructed of combustible material, use the Southern Pride Insulation Kit between the oven and the wall.

2. The room that the face of the oven is installed into should have a balanced or positive air pressure. If the room has negative air pressure, smoke could escape into the room during operation.

SUPPLIED BY SOUTHERN PRIDE: (*)

Smoke Extractor Damper with 10" chimney adapter plate

SUPPLIED BY CUSTOMER:

6" All Fuel Chimney, 6" Rain Cap, and all accessories necessary for installation of the 6" chimney. 10" All Fuel Chimney, Exhaust Fan (NOTE: Fan must be listed for use as a commercial kitchen ventilator), fan curb, and all accessories necessary for installation of the smoke extractor system.

The oven's minimum clearances from combustible materials are 18" on left side, 24" on right, 18" on top, 48" from front, and 2" on back. Minimum clearances are 18" to chimney connector and to smoke extractor chimney connector. Floor may be constructed of a combustible material. (Note: minimum clearance dimensions are from the oven cabinet, not from component cover.) (If provision is made for access to service, minimum clearance can be reduced to 2" on left side.) May be installed through a combustible wall with zero clearance with BBR kit No. 2099.

ANY VENTILATION SYSTEM MUST BE INSTALLED IN ACCORDANCE WITH LOCAL CODES. CONSULT WITH LOCAL OFFICIALS AND A COMMERCIAL KITCHEN VENTILATION CONTRACTOR PRIOR TO INSTALLATION.



Southern Pride Distributing, L.L.C.

Sales: 800-851-8180

2102 East Main Street - Marion, Illinois 62959

www.southern-pride.com sales@sopride.com service@sopride.com parts@sopride.com Service: 800-437-2679

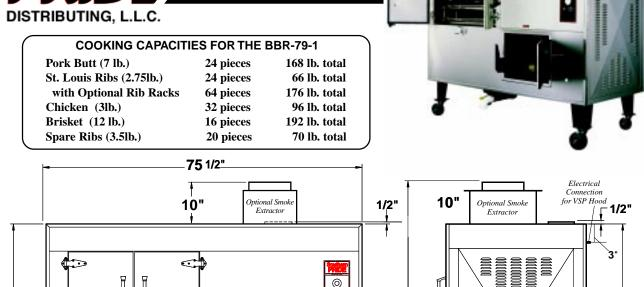
618-993-5960 Fax: Service Fax: 618-993-0378

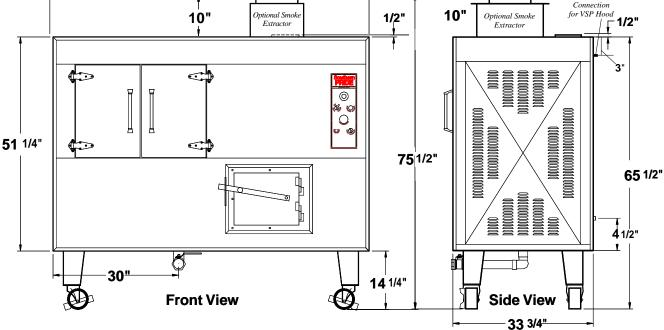
Phone: 618-997-9348

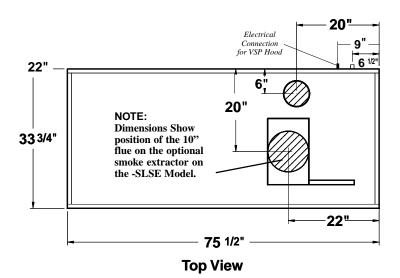
9/1/04

Southern PRIDE

SPECIFICATIONS MODEL BBR-79-1









BBR-79-1

Electrical Requirements: 120 volts AC, 60 hertz, 1 phase, 15 amp wiring required. **Gas Requirements:** 75,000 btu, 1/2 NPT **Construction:** Inner Liner: 14 gauge H.R.

Construction: Inner Liner: 14 gauge H.R. Steel or 14 gauge Stainless Steel. Exterior: 22-gauge Polished Stainless Steel

Firebox: 10 ga. H.R. steel with 10 ga. H.R. firebox door. Uses wood logs or charcoal. Capacity: 1-2 logs, 4"dia. 12-16" long. **Dimensions:** 75 1/2" tall, 75 1/2" wide,

33 3/4" deep (including covers)

Shell Dimensions: 51 ^{1/4}" tall, 75 ^{1/2}" wide, 75 ^{1/2}" long.

Food Racks: Rotisserie with five (4) hanger racks, each with three (2) 8"x 32" food racks (8 Total). 14 Sq.Ft. of Cooking Surface. 4 1/2" Spacing between food racks.

Air Circulation: One Convection Fan. **Temperature Range:** 100-325 degrees F. **Burner:** Electronic Pilot Gas Burner (Specify Natural or L.P. gas.)

Approvals: UL, ULC, NSF



BBR-79-1 VENTING INSTALLATION

VSP HOOD SYSTEM: Purchased through Southern Pride

VSP HOODS are U/L Listed to the applicable Southern Pride oven models and are NSF Certified.

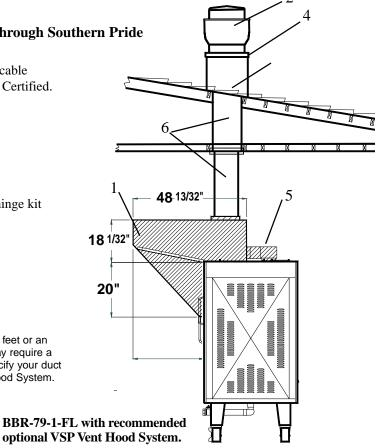
HOOD SYSTEM TO INCLUDE:

- 1. Ventilation Hood
- 2. Two speed fan (1380/2000)
- 3. Curb with vented extension and hinge kit (Specify roof pitch)
- 4. Grease capture trough
- 5. Combustion chamber flue vent

SUPPLIED BY CUSTOMER:

6. Duct from hood to fan

NOTE: If you have a duct longer than 10 feet or an elbow in your duct your installation, it may require a larger capacity exhaust fan. Please specify your duct requirements when ordering the VSP Hood System.



ALL MODELS MAY ALSO BE INSTALLED UNDER A CANOPY HOOD RATED FOR COMMERCIAL COOKING APPLIANCES.

The oven's minimum clearances from combustible materials are 18" on left side, 24" on right, 18" on top, 48" from front, and 2" on back. Minimum clearances 18" to chimney connector and to smoke extractor chimney connector. Floor may be constructed of a combustible material. (Note: minimum clearance dimensions are from the oven cabinet, not from component cover.) (If provision is made for access to service, minimum clearance can be reduced to 2" on left side.) May be installed through wall with zero clearance with BBR kit No. 2099.

ANY VENTILATION SYSTEM MUST BE INSTALLED IN ACCORDANCE WITH LOCAL CODES. CONSULT WITH LOCAL OFFICIALS AND A COMMERCIAL KITCHEN VENTILATION CONTRACTOR PRIOR TO INSTALLATION.



Southern Pride Distributing, L.L.C. 2102 East Main Street - Marion, Illinois 62959

www.southern-pride.com sales@sopride.com

Sales: 800-851-8180

Fax: 618-993-5960 service@sopride.com parts@sopride.com Service: 800-437-2679

Service Fax: 618-993-0378

Phone: 618-997-9348

9/15/04



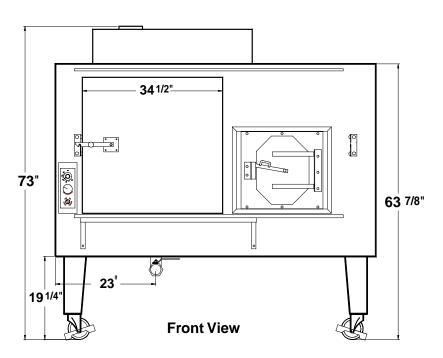
SPECIFICATIONS MODEL BBR-79-2-SSE

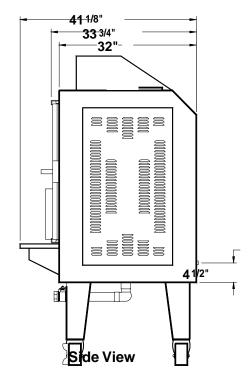
DISTRIBUTING, L.L.C. See Specs for the larger BBR-79-3-SSE on the reverse side of this sheet.

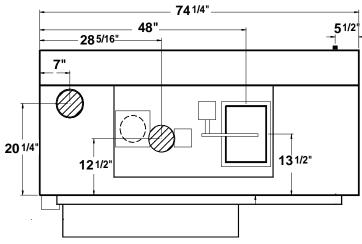


COOKING CAPACITIES FOR THE BBR-79-2-SSE

300 Pounds Bulk Capacity of Cooked Meat







Top View

UL CUL US LISTED NSF

The oven's minimum clearances from combustible materials are 2" on left side, 18" on right, 18" on top, 36" from front, and 2" on back. Floor may be constructed of a combustible material. (Note: minimum clearance dimensions are from the oven cabinet, not from component cover.)

BBR-79-2-SSE

Electrical Requirements: 120 volts AC, 60 hertz, 1 phase, 15 amp wiring required. Gas Requirements: 75,000 btu, 1/2 NPT Construction: Inner Liner: 14 gauge H.R. Steel or 14 gauge Stainless Steel. Exterior: 22-gauge Polished Stainless Steel

Firebox: 10 ga. H.R. steel with 10 ga. H.R. firebox door. Uses wood logs or charcoal. Capacity: 1-2 logs, 4"dia. 12" long.

Dimensions: 73" tall, 74 1/4" wide, 41 1/8"deep (including covers) and 191/4" legs **Shell Dimensions:** 44 5/8" tall, 74 1/4" wide, 33 3/4" long.

Food Racks: One 18"x24", four 12"x 42" food racks (5 Total). 19.25 Sq.Ft. of Cooking Surface. 12" Spacing between food racks.

Air Circulation: One Convection Fan. **Temperature Range:** 100-325 degrees F. **Burner:** Electronic Pilot Gas Burner (Specify Natural or L.P. gas.)

Approvals: UL, ULC, NSF

Venting: Must be installed under a vent hood. Contact local code officials and a commercial kitchen ventilation contractor prior to installation.

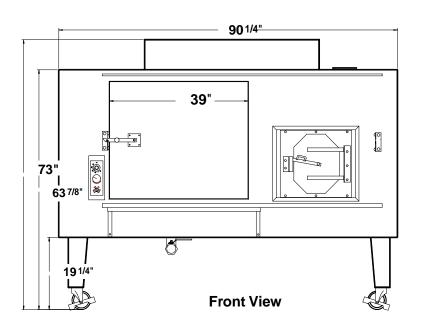


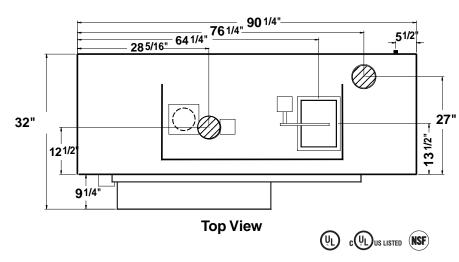
SPECIFICATIONS MODEL BBR-79-3-SSE

See Specs for the smaller BBR-79-2-SSE on the reverse side of this sheet.

COOKING CAPACITIES FOR THE BBR-79-3-SSE

450 Pounds Bulk Capacity of Cooked Meat





The oven's minimum clearances from combustible materials are 2" on left side, 18" on right, 18" on top, 36" from front, and 2" on back. Floor may be constructed of a combustible material. (Note: minimum clearance dimensions are from the oven cabinet, not from component cover.)

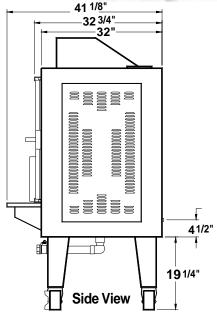


Southern Pride Distributing, L.L.C. 2102 East Main Street - Marion, Illinois 62959

www.southern-pride.com sales@sopride.com Sales: 800-851-8180 Service: 800-43

L.L.C. Phone: 618-997-9348 on, Illinois 62959 Fax: 618-993-5960 es@sopride.com service@sopride.com parts@sopride.com Service: 800-437-2679 Service Fax: 618-993-0378





BBR-79-3-SSE

Electrical Requirements: 120 volts AC, 60 hertz, 1 phase, 15 amp wiring required. Gas Requirements: 75,000 btu, 1/2 NPT Construction: Inner Liner: 14 gauge H.R.

Construction: Inner Liner: 14 gauge H.R. Steel or 14 gauge Stainless Steel. Exterior: 22-gauge Polished Stainless Steel

Firebox: 10 ga. H.R. steel with 10 ga. H.R. firebox door. Uses wood logs or charcoal. Capacity: 1-2 logs, 4"dia. 12-16" long.

Dimensions: 73" tall, 90 1/4" wide, 41 1/8" deep (including covers) and 19 1/4" legs **Shell Dimensions:** 44 5/8" tall, 90 1/4" wide, 32" deep.

Food Racks: One 18"x 58", four 12"x 58" food racks (5 Total). 26.5 Sq.Ft. of Cooking Surface. 12" Spacing between food racks.

Air Circulation: One Convection Fan.

Temperature Range: 100-325 degrees F.

Burner: Electronic Pilot Gas Burner

(Specify Natural or L.P. gas.) **Approvals:** UL, ULC, NSF

Venting: Must be installed under a vent hood. Contact local code officials and a commercial kitchen ventilation contractor prior to installation.



SPECIFICATIONS MODEL BBR-700-FL

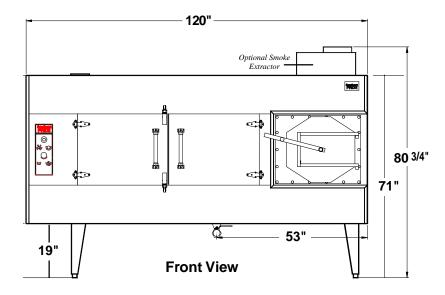
DISTRIBUTING, L.L.C.

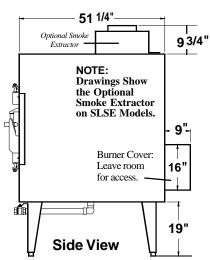
COOKING CAPACITIES FOR THE BBR-700

Pork Butt (7 lb.)	100 pieces	700 lb. total
St. Louis Ribs (2.75lb.)	135 pieces	371 lb. total
Chicken (3lb.)	156 pieces	468 lb. total
Brisket (12 lb.)	50 pieces	600 lb. total
Spare Ribs (3.5lb.)	90 pieces	315 lb. total



Smoke Extractor on SLSE Models.





120" 22" 19" -5 Ï 15" NOTE: **Dimensions Show** position of the 10" flue on the optional 10 1/2 smoke extractor on the -SLSE Model.

Top View

BBR-700-SL

Electrical Requirements: 120 volts AC, 60 hertz, 1 phase, 15 amp wiring required. Gas Requirements: 125,000 btu, 1/2 NPT

3 1/2 Construction: Inner Liner: 14 gauge H.R. Steel or 14 gauge Stainless Steel. Exterior: 22-gauge Polished Stainless Steel

Firebox: 20" diameter 1/4" H.R. steel pipe with 1/4" H.R. firebox door. Uses wood logs or charcoal..

Capacity: 3-4 logs 4-6" dia. 12-16" long. **Dimensions:** 80 3/4" tall, 120" wide, **51 1/4"** 4" deep (including covers) w/19" legs

Shell Dimensions: 52" tall, 51 1/4" wide,

120" long.

CUL) US LISTED (NSF)

Food Racks: Rotisserie with five (5) hanger racks, each with three (3) 12"x 60" food racks (15 Total). 75 Sq.Ft. of Cooking Surface. 3 1/2" Spacing between food racks.

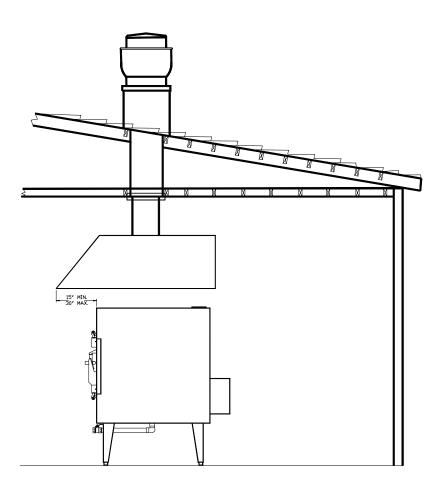
Air Circulation: One Convection Fan. Temperature Range: 100-325 degrees F. **Burner:** Electronic Pilot Gas Burner

(Specify Natural or L.P. gas.) Approvals: UL, ULC, NSF



BBR-700-FL VENTING INSTALLATION





The oven's minimum clearances from combustible materials are 18" on left side, 24" on right, 18" on top, 48" from front, and 2" on back. Minimum clearances 18" to chimney connector and to smoke extractor chimney connector. Floor may be constructed of a combustible material. (Note: minimum clearance dimensions are from the oven cabinet, not from component cover.) (If provision is made for access to service, minimum clearance can be reduced to 2" on left side.) May be installed through wall with zero clearance with BBR kit No. 2099.

ANY VENTILATION SYSTEM MUST BE INSTALLED IN ACCORDANCE WITH LOCAL CODES. CONSULT WITH LOCAL OFFICIALS AND A COMMERCIAL KITCHEN VENTILATION CONTRACTOR PRIOR TO INSTALLATION.



Southern Pride Distributing, L.L.C. 2102 East Main Street - Marion, Illinois 62959

www.southern-pride.com sales@sopride.com service@sopride.com parts@sopride.com Sales: 800-851-8180 Service: 800-437-2679 Service Fax: 618-993-0378

Phone: 618-997-9348

618-993-5960

Fax:

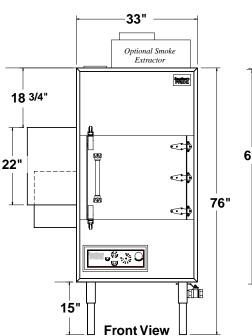


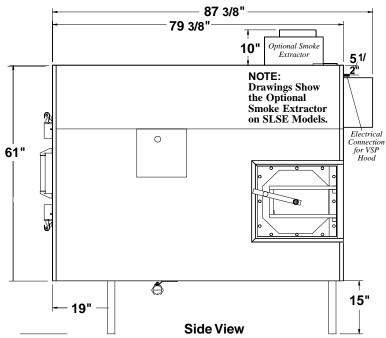
SPECIFICATIONS MODEL XLR-600-SL

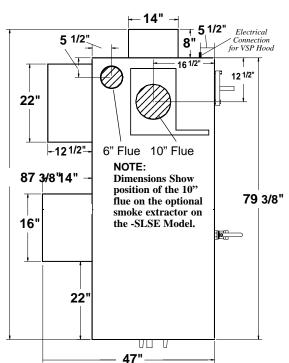
COOKING CAPACITIES FOR THE XLR-600

Pork Butt (7 lb.)	108 pieces	756 lb. total
St. Louis Ribs (2.75lb.)	48 pieces	132 lb. total
w/Optional Rib Racks	120 pieces	330 lb total
Chicken (3lb.)	144 pieces	432 lb. total
Brisket (12 lb.)	54 pieces	648 lb. total
Spare Ribs (3.5lb.)	36 pieces	126 lb. total









Top View

XLR-600-SL

Electrical Requirements: 120 volts AC, 60 hertz,

1 phase, 15 amp wiring required.

Gas Requirements: 125,000 btu, 1/2 NPT

Construction: Inner Liner: 12 gauge H.R. Steel or

12 gauge Stainless Steel. Exterior: 22-gauge

Polished Stainless Steel

Firebox: 14" Diameter 1/4" thick H.R. pipe.

1/4" thick firebox door. Uses wood logs or charcoal.

Capacity: 3-4 logs 4"-6" dia. 12-16" long.

Dimensions: 76" tall, 47" wide, 87 3/8" deep

(including covers) w/15" legs

Shell Dimensions: 61" tall, 33" wide, 79 3/8" long.

Food Racks: Rotisserie with four (4) hanger racks, each with three (3) 18"x 22" food racks (12 Total).

Thirty Three (33) Sq.Ft. of Cooking Surface.

4 11/16" Spacing between food racks.

Air Circulation: Low Velocity Convection Fan.

Temperature Range: 100-325 degrees F.

Burner: Electronic Pilot Gas Burner

(Specify Natural or L.P. gas.)

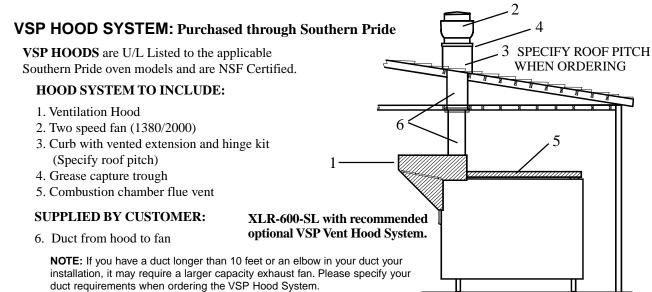
Approvals: UL, ULC, NSF



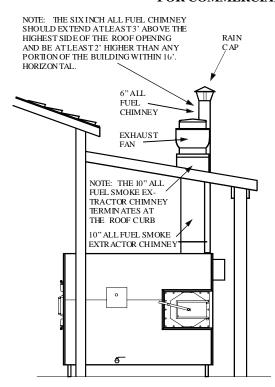




XLR-600-SL VENTING INSTALLATION



ALL MODELS MAY ALSO BE INSTALLED UNDER A CANOPY HOOD RATED FOR COMMERCIAL COOKING APPLIANCES.



THROUGHTHE WALL - DIRECT VENT INSTALLATION

NOTE 1. When installing an Oven through a wall constructed of combustible material, use the **Southern Pride Insulation Kit** between the oven and the wall.

2. The room that the face of the oven is installed into should have a balanced or positive air pressure. If the room has negative air pressure, smoke could escape into the room during operation.

SUPPLIED BY SOUTHERN PRIDE: (*)

Smoke Extractor Damper with 10" chimney adapter plate

SUPPLIED BY CUSTOMER:

6" All Fuel Chimney, 6" Rain Cap, and all accessories necessary for installation of the 6" chimney. 10" All Fuel Chimney, Exhaust Fan (NOTE: Fan must be listed for use as a commercial kitchen ventilator), fan curb, and all accessories necessary for installation of the smoke extractor system.

The oven's minimum clearances from combustible materials are 18" on left side, 24" on right, 18" on top, 48" from front, and 2" on back. Minimum clearances 18" to chimney connector and to smoke extractor chimney connector. Floor may be constructed of a combustible material. (Note: minimum clearance dimensions are from the oven cabinet, not from component cover.) (If provision is made for access to service, minimum clearance can be reduced to 2" on left side.) May be installed through wall with zero clearance with BBR kit No. 2099.

ANY VENTILATION SYSTEM MUST BE INSTALLED IN ACCORDANCE WITH LOCAL CODES. CONSULT WITH LOCAL OFFICIALS AND A COMMERCIAL KITCHEN VENTILATION CONTRACTOR PRIOR TO INSTALLATION.



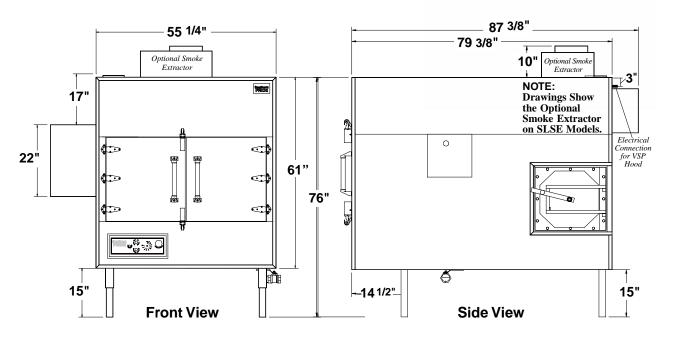
Southern Pride Distributing, L.L.C. Phone: 618-997-9348 2102 East Main Street - Marion, Illinois 62959 Fax: 618-993-5960 www.southern-pride.com sales@sopride.com service@sopride.com parts@sopride.com Sales: 800-851-8180 Service: 800-437-2679 Service Fax: 618-993-0378

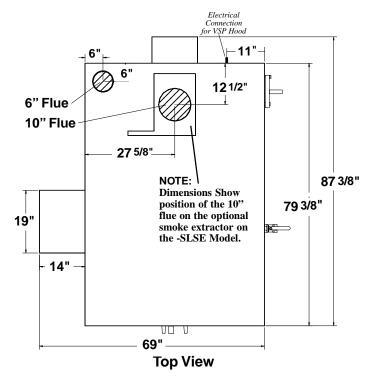
SPECIFICATIONS MODEL XLR-1000-SL

COOKING CAPACITIES FOR THE XLR-1000

Pork Butt (7 lb.)	144 pieces	1008 lb. total
St. Louis Ribs (2.75lb.)	180 pieces	495 lb. total
w/Optional Rib Racks	264 pieces	726 lb total
Chicken (3lb.)	252 pieces	756 lb. total
Brisket (12 lb.)	72 pieces	864 lb. total
Spare Ribs (3.5lb.)	72 pieces	252 lb. total







XLR-1000-SL

Electrical Requirements: 120 volts AC, 60 hertz,

1 phase, 15 amp wiring required.

Gas Requirements: 150,000 btu, 1/2 NPT

Construction: Inner Liner: 12 gauge H.R. Steel or

12 gauge Stainless Steel. Exterior: 22-gauge

Polished Stainless Steel

Firebox: 14" Diameter 1/4" thick H.R. pipe.

1/4" thick firebox door. Uses wood logs or charcoal.

Capacity: 3-4 logs 4-6" dia. 12-16" long.

Dimensions: 76" tall, 69" wide, 87 3/8" deep

(including covers) w/15" legs

Shell Dimensions: 61" tall, 55 1/4" wide, 79 3/8" long.

Food Racks: Rotisserie with four (4) hanger racks, each with three (3) 18"x 42" food racks (12 Total).

Sixty Three (63)Sq.Ft. of Cooking Surface.

4 11/16" Spacing between food racks.

Air Circulation: Convection Fan.

Temperature Range: 100-325 degrees F.

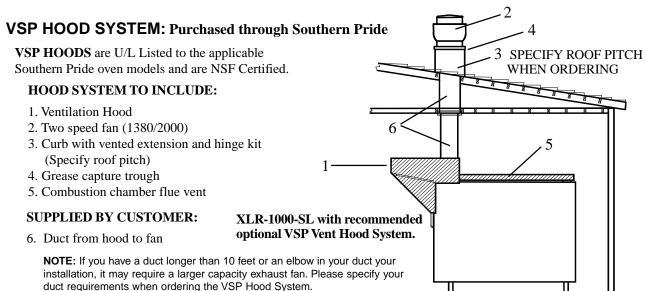
Burner: Electronic Pilot Gas Burner (Specify Natural or L.P. gas.)

Approvals: UL, ULC, NSF

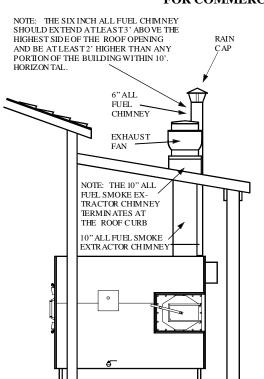
(UL) c(UL) US LISTED (NSF) **Venting:** See back page for venting instructions.



XLR-1000-SL VENTING INSTALLATION



ALL MODELS MAY ALSO BE INSTALLED UNDER A CANOPY HOOD RATED FOR COMMERCIAL COOKING APPLIANCES.



THROUGH THE WALL -DIRECT VENT INSTALLATION

NOTE 1. When installing an Oven through a wall constructed of combustible material, use the **Southern Pride Insulation Kit** between the oven and the wall.

2. The room that the face of the oven is installed into should have a balanced or positive air pressure. If the room has negative air pressure, smoke could escape into the room during operation.

SUPPLIED BY SOUTHERN PRIDE: (*)

Smoke Extractor Damper with 10" chimney adapter plate

SUPPLIED BY CUSTOMER:

6" All Fuel Chimney, 6" Rain Cap, and all accessories necessary for installation of the 6" chimney. 10" All Fuel Chimney, Exhaust Fan (NOTE: Fan must be listed for use as a commercial kitchen ventilator), fan curb, and all accessories necessary for installation of the smoke extractor system.

The oven's minimum clearances from combustible materials are 18" on left side, 24" on right, 18" on top, 48" from front, and 2" on back. Minimum clearances are 18" to chimney connector and to smoke extractor chimney connector. Floor may be constructed of a combustible material. (Note: minimum clearance dimensions are from the oven cabinet, not from component cover.) (If provision is made for access to service, minimum clearance can be reduced to 2" on left side.) May be installed through a combustible wall with zero clearance with BBR kit No. 2099.

ANY VENTILATION SYSTEM MUST BE INSTALLED IN ACCORDANCE WITH LOCAL CODES. CONSULT WITH LOCAL OFFICIALS AND A COMMERCIAL KITCHEN VENTILATION CONTRACTOR PRIOR TO INSTALLATION.



Southern Pride Distributing, L.L.C. 2102 East Main Street - Marion, Illinois 62959

www.southern-pride.com sales@sopride.com

Sales: 800-851-8180

Fax: service@sopride.com parts@sopride.com

Phone: 618-997-9348 618-993-5960

Service: 800-437-2679 Service Fax: 618-993-0378

9/15/04

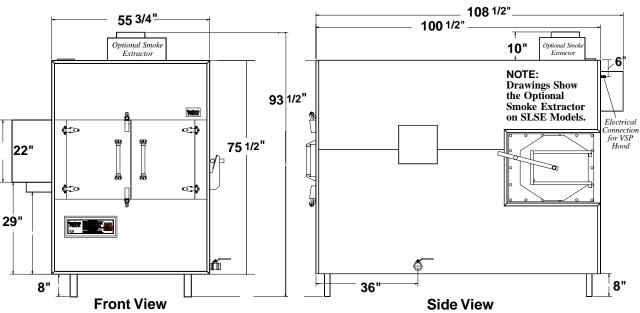


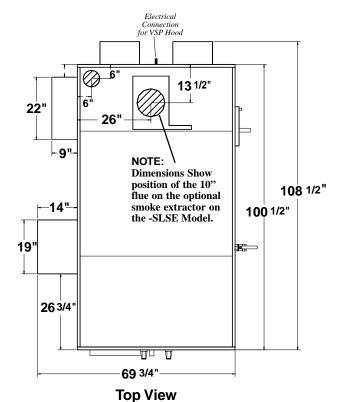
SPECIFICATIONS MODEL XLR-1400-SL

COOKING CAPACITIES FOR THE XLR-1400-SLSE

Pork Butt (7 lb.)	144 pieces	1008 lb. total
St. Louis Ribs (2.75lb.)	150 pieces	412 lb. total
w/Optional Rib Racks	288 pieces	792 lb total
Chicken (3lb.)	216 pieces	648 lb. total
Brisket (12 lb.)	72 pieces	864 lb. total
Spare Ribs (3.5lb.)	120 pieces	420 lb. total







Air Circulation: Two Low Velocity Convection Fans.

Temperature Range: 100-325 degrees F. **Burner:** Electronic Pilot Gas Burner

Approvals: UL, ULC, NSF

Venting: See back page for venting instructions.

XLR-1400-SL

Electrical Requirements: 120 volts AC, 60 hertz,

1 phase, 15 amp wiring required.

Gas Requirements: 125,000 btu, 1/2 NPT

Construction: Inner Liner: 12 gauge H.R. Steel or 12 gauge Stainless Steel. Exterior: 22-gauge

Polished Stainless Steel

Firebox: 20" Diameter 1/4" thick H.R. pipe.

1/4" thick firebox door. Uses wood logs or charcoal.

Capacity: 3-4 logs 4-6" dia. 12-16" long.

Dimensions: 93 1/2" tall, 69 3/4" wide, 108 1/2" deep

(including covers) w/8" legs.

Shell Dimensions: 75 1/2" tall, 55 3/4" wide, 100 1/2" long.

Food Racks: Rotisserie with six (6) hanger racks, each with five (5) 12"x 42" food racks (30 Total).

105 Sq.Ft. of Cooking Surface. 3 1/2" Spacing between food racks.

(Specify Natural or L.P. gas.)





XLR-1400-SL VENTING INSTALLATION

VSP HOODS are U/L Listed to the applicable Southern Pride oven models and are NSF Certified.

HOOD SYSTEM TO INCLUDE:

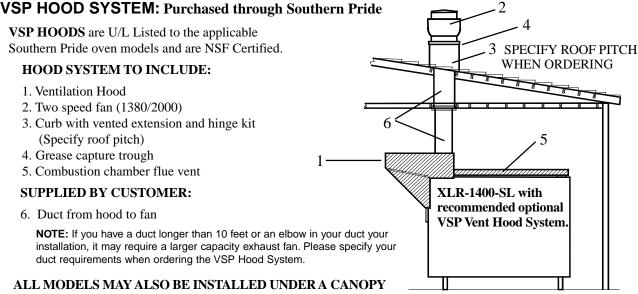
- 1. Ventilation Hood
- 2. Two speed fan (1380/2000)
- 3. Curb with vented extension and hinge kit (Specify roof pitch)
- 4. Grease capture trough
- 5. Combustion chamber flue vent

SUPPLIED BY CUSTOMER:

6. Duct from hood to fan

NOTE: If you have a duct longer than 10 feet or an elbow in your duct your installation, it may require a larger capacity exhaust fan. Please specify your duct requirements when ordering the VSP Hood System.

ALL MODELS MAY ALSO BE INSTALLED UNDER A CANOPY HOOD RATED FOR COMMERCIAL COOKING APPLIANCES.



NOTE: THE SIX INCH ALL FUEL CHIMNEY SHOULD EX TEND ATLEAST 3' ABOVE THE HIGHEST SIDE OF THE ROOF OPENING RAIN AND BE AT LEAS T 2' HIGHER THAN ANY PORTION OF THE BUILDING WITHIN 10'. ΑP HORIZON TAL. 6" A LL CHIM NE Y EXHAUST NOTE: THE 10" ALL FUEL SMOKE EX-TRACTOR CHIMNEY TERMINATES AT THE ROOF CURB 10" ALL FUEL SM OKE EXTR ACTOR CH IM NEY

THROUGH THE WALL OR DIRECT VENT INSTALLATION

NOTE 1. When installing an Oven through a wall constructed of combustible material, use the Southern Pride Insulation Kit between the oven and the wall.

2. The room that the face of the oven is installed into should have a balanced or positive air pressure. If the room has negative air pressure, smoke could escape into the room during operation.

SUPPLIED BY SOUTHERN PRIDE: (*)

Smoke Extractor Damper with 10" chimney adapter plate

SUPPLIED BY CUSTOMER:

6" All Fuel Chimney, 6" Rain Cap, and all accessories necessary for installation of the 6" chimney. 10" All Fuel Chimney, Exhaust Fan (NOTE: Fan must be listed for use as a commercial kitchen ventilator), fan curb, and all accessories necessary for installation of the smoke extractor system.

The oven's minimum clearances from combustible materials are 18" on left side, 24" on right, 18" on top, 48" from front, and 2" on back. Minimum clearances are 18" to chimney connector and to smoke extractor chimney connector. Floor may be constructed of a combustible material. (Note: minimum clearance dimensions are from the oven cabinet, not from component cover.) (If provision is made for access to service, minimum clearance can be reduced to 2" on left side.) May be installed through a combustible wall with zero clearance with BBR kit No. 2099.

ANY VENTILATION SYSTEM MUST BE INSTALLED IN ACCORDANCE WITH LOCAL CODES. CONSULT WITH LOCAL OFFICIALS AND A COMMERCIAL KITCHEN VENTILATION CONTRACTOR PRIOR TO INSTALLATION.



Southern Pride Distributing, L.L.C. Phone: 618-997-9348 2102 East Main Street - Marion, Illinois 62959 Fax: 618-993-5960 www.southern-pride.com sales@sopride.com service@sopride.com parts@sopride.com

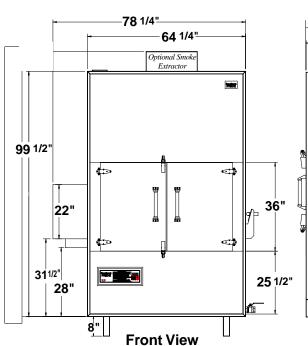
Sales: 800-851-8180 Service: 800-437-2679 Service Fax: 618-993-0378

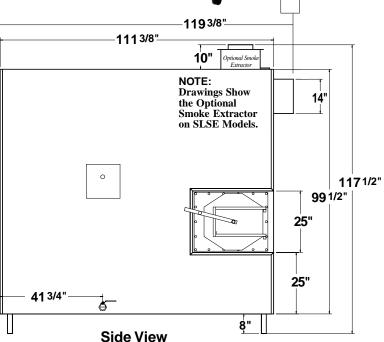
SPECIFICATIONS MODEL XLR-1600-4-SL

COOKING CAPACITIES FOR THE XLR-1600-4

192 pieces 1344 lb. total Pork Butt (7 lb.) St. Louis Ribs (2.75lb.) 294 pieces 808 lb. total w/Optional Rib Racks 432 pieces 1188 lb total 312 pieces Chicken (3lb.) 936 lb. total Brisket (12 lb.) 96 pieces 1152 lb. total Spare Ribs (3.5lb.) 210 pieces 735 lb. total







8" 6" 13 3/8" 22" 26" -9<u>"</u> NOTE: **Dimensions Show** position of the 10" flue on the optional 111 3/8" smoke extractor on 14" the -SLSE Model. 19" 32 3/4 64 1/4" 78 1/4"

Top View

XLR-1600-4-SL

Electrical Requirements: 120 volts AC, 60 hertz, 1 phase, 15 amp wiring required.

Gas Requirements: 200,000 btu single burner or

300,000 btu dual burner, 1/2 NPT

Construction: Inner Liner: 12 gauge H.R. Steel or Stainless Steel. Exterior: 22-gauge Polished Stainless

Firebox: 20" Diameter 1/4" thick H.R. pipe.

1/4" thick firebox door. Uses wood logs or charcoal.

Capacity: 3-4 logs 4-6" dia. 12-16" long.

Dimensions: 117 1/2" tall, 78 1/4" wide, 119 3/8" deep

(including covers) w/8" legs

Shell Dimensions: 99 1/2" tall, 64 1/4" wide, 111 3/8" long.

Food Racks: Rotisserie with six (6) hanger racks, each with seven (7) 12"x 48" food racks (42 Total).

168 Sq.Ft. of Cooking Surface. 3 1/2" Spacing between food racks.

Air Circulation: Two Low Velocity Convection Fans.

Temperature Range: 100-325 degrees F.

Burner: Electronic Pilot Gas Burner

(Specify Natural or L.P. gas.)

Approvals: NSF

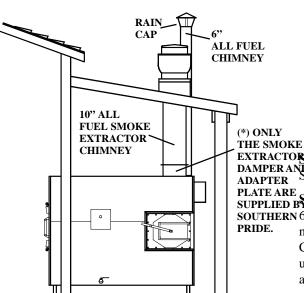




XLR-1600-4-SL VENTING INSTALLATION

THROUGH THE WALL - DIRECT VENT INSTALLATION

NOTE: THE CHIMNEY SHOULD EXTEND AT LEAST 3' ABOVE THE HIGHEST SIDE OF THE ROOF OPENING AND BE AT LEAST 2' HIGHER THAN ANY PORTION OF THE BUILDING WITHIN 10' HORIZONTALLY.



NOTE 1. When installing an Oven through a wall constructed of combustible material, use the **Southern Pride Insulation Kit** between the oven and the wall.

2. The room that the face of the oven is installed into should have a balanced or positive air pressure. If the room has negative air pressure, smoke could escape into the room during operation.

EXTRACTOR UPPLIED BY SOUTHERN PRIDE: (*)

DAMPER AND Smoke Extractor Damper with 10" chimney adapter plate

PLATE ARE SUPPLIED BY CUSTOMER:

SOUTHERN 6" All Fuel Chimney, 6" Rain Cap, and all accessories necessary for installation of the 6" chimney. All Fuel

Chimney, Exhaust Fan (NOTE: Fan must be listed for use as a commercial kitchen ventilator), fan curb, and all accessories necessary for installation of the smoke

extractor system.

The oven's minimum clearances from combustible materials are 18" on left side, 24" on right, 18" on top, 48" from front, and 2" on back. Minimum clearances are 18" to chimney connector and to smoke extractor chimney connector. Floor may be constructed of a combustible material. (Note: minimum clearance dimensions are from the oven cabinet, not from component cover.) (If provision is made for access to service, minimum clearance can be reduced to 2" on left side.) May be installed through a combustible wall with zero clearance with BBR kit No. 2099.

ANY VENTILATION SYSTEM MUST BE INSTALLED IN ACCORDANCE WITH LOCAL CODES. CONSULT WITH LOCAL OFFICIALS AND A COMMERCIAL KITCHEN VENTILATION CONTRACTOR PRIOR TO INSTALLATION.

